TEACHING NUTRITION IN SASKATCHEWAN



Health and Physical Education Grade 7

Developed by: Saskatchewan Health Authority Public Health Nutritionists

The purpose of *Teaching Nutrition in Saskatchewan: Concepts and Resources* is to provide credible Canadian based nutrition information and resources based on the Saskatchewan Health Education Curriculum (2010).

The **Nutrition Concepts and Resources** section identifies nutrition concepts and resources relating to grade-specific provincial Health Education curriculum outcomes. These lists only refer to the curriculum outcomes that have an obvious logical association to nutrition. They are only suggestions and not exclusive.

The **Nutrition Background Information** section provides educators with current and reliable Canadian healthy eating information.

For more information, email the Population Health Department at: populationhealth@saskhealthauthority.ca



Table of Contents

	Page
Teaching Nutrition to Children and Youth	3
Nutrition Concepts and Resources	4
 Grade 7 Health Education 	4
 Grade 7 Physical Education 	6
Nutrition Background Information	8
 <u>Canada's Food Guide 2019</u> 	9
 Healthy Eating Habits for Children and Youth 	11
 Evaluating Reliable Nutrition Information 	12
 Planning a Healthy Menu 	14
 Taking Action on Healthy Eating 	17
 Marketing to Children and Youth 	18
 Label Reading 	20
 Evolution of the Food Guide 	22
 Opportunities and Barriers to Healthy Eating for Childr Youth 	ren and 26
 Weight Bias 	29
 Healthy Eating for Active Youth 	31
 Water and Other Beverages 	34
 Body Composition and Health Risks in Children and Yo 	<u>uth</u> 35



Teaching Nutrition to Children

Teaching about food and nutrition is important for the health and wellbeing of students. Below are some tips for teaching nutrition to children:

- Use current and creditable nutrition information. *Teaching Nutrition in Saskatchewan* and dietitians are great sources of reliable nutrition information. When searching for health information on the internet, refer to <u>How to find food and nutrition information you can trust</u> from Unlockfood.ca for a few tips to make sure you get the best information.
- Include cross-curricular connections in the classroom. For example, when teaching fractions in math, illustrate the lesson using fruit instead of pie. Choose books and projects that show healthy food and eating habits. For examples of how to link nutrition to other Saskatchewan curricula, refer to The <u>Saskatchewan Curricular Outcomes and Nutrition</u>, a resource from <u>Nourishing Minds Eat</u> <u>Well Learn well Live Well</u>.
- Spread healthy eating lessons out throughout the year rather than in a short unit. Connect key messages to special events or classroom celebrations by offering or asking students to bring healthy options.
- Use experiential learning strategies to engage students. Let students work with food in the classroom, visit a grocery store, start a cooking club or a school garden.
- Avoid labelling foods as 'good' vs 'bad' or healthy vs unhealthy. Allowing kids to explore and learn about food while keeping it positive and language neutral will lead to better eating habits than avoidance-based education strategies like 'don't eat sugar' or 'saturated fat is bad.'
- Promote a positive relationship with food and physical activity without encouraging dieting or weight loss attitudes and behaviours. Ensure that <u>all</u> students, regardless of weight, shape or size, are equally valued and respected. Enforce that it is not acceptable to label fatness as bad or make comments about people's size or shape. For more information refer to <u>Weight Bias</u> on page 29
- Be a good role model for students. Avoid talking negatively about foods or discuss dieting, weight loss or dissatisfaction of body shape or size.
- Do not make comments about student lunches or snacks and do <u>not</u> take food items away if they are not considered "healthy." Eating looks different to everyone and what and how much people eat will depend on many factors. Children may have little control over what is in their lunch. Drawing attention to "unhealthy" choices can isolate children from their peers and cause them to feel shame. Remember, no one food or meal defines our eating habits. If you have concerns about a student's lunch talk to the parents separately in a non-judgemental manner.
- Allow all students to make their own decisions about *what* and *how much* to eat and drink from their lunches. There is no benefit to having children eat certain foods before others such as eating a sandwich before a cookie. Children eat better when they can pick from the available options in the order they want.

- 1. Algoma Public Health. Healthy Living Resources for the Classroom 2017/2018: Healthy Eating Elementary (grades K-8). [cited 2019 July 22]. Available from: www.algomapublichealth.com/media/2502/healthy-eating-elementary-2017-2018-hyperlinked-sept-2017-2.pdf
- 2. Ontario Dietitians in Public Health. Bright Bites: Tips for Teaching Nutrition. [cited 2019 July 22]. Available from: brightbites.ca/tips-for-teaching-nutrition/
- 3. Ellyn Satter, Nutrition Education in the Schools, 2008. Retrieved from: <u>www.ellynsatterinstitute.org/wpcontent/uploads/2016/03/Secrets-Appendix-H-School-Nutr-Ed.pdf</u>

^{4.} Healthy Schools BC. Teach Food First. 2023. Guiding Principles for Educators: Teaching About Food and Nutrition



Grade 7 Health Education

Grade 7 Hea	alth Education: Co	mmitment to self		
Goal 1: Dev	elop the understa	nding, skills, and confidences necessary to take action to improve health.		
Outcomes	Nutrition Concepts	Resources: Background Information, Sample Activities, etc.		
USC 7.5	Healthy Eating	Background Information: Canada's Food Guide 2019 (p. 9) Healthy Eating		
Evaluate	for Children	Habits for Children and Youth (p. 11)		
<u>personal</u> food	and Youth	Classroom Sample Activities		
choices and needs by applying accurate and current nutritional knowledge		 A Guided Discovery of Canada's Food Guide: CFG Plate 7-9. Teach Nutrition by Dairy Farmers of Canada's Registered Dietitians. <u>dairyfarmersofcanada.ca</u> Mindful Eating (4-9). Teach Nutrition by Dairy Farmers of Canada's Registered Dietitians. <u>dairyfarmersofcanada.ca</u> Anatomy of Taste. FANLit. <u>fanlit.org</u> Microbes: Friend or Foe? FANLit. <u>www.fanlit.org</u> Paint Your Plate Lesson Plan Grade 7 – Share It. Bright Bites. brightbites.ca 		
<u>(e.g.,</u>				
<u>content</u>	Evaluating	Background Information: Evaluating Reliable Nutrition Information (p. 12)		
labels).	Reliable	Classroom Sample Activities		
	Internet Information	 Authenticating Information – Resources for Teachers. Media Smarts mediasmarts.ca Fad Diet Detectives; PHE Canada. <u>phecanada.ca</u> 		
		Background Information: Canada's Food Guide 2019		
	Family, Culture	Classroom Sample Activities		
	and food	 Bannock: More than Bread! FANLit. fanlit.org Traditional Foods. Teach Food First. healthyschoolsbc.ca Table Talk. PHE Canada. phecanada.ca Interview a Community Member; Indigenous Agriculture: Intercropping; Pan de los muertos; The Edible School Yard Project. edibleschoolyard.org 		
	Social and	Background Information		
	Environmental Food Systems	Classroom Sample Activities		
		 Food and Sustainability Lessons. FANLit. fanlit.org Connecting Eating and the Environment; Adventures of the Banana; Homegorwn Specialties. PHE Canada. phecanada.ca Exploring a Community Garden; The Environmental Debate Plate: Frittata and Salad; Farming and Family; Tasting the Seasons; Saving the Scraps; Food Waste; The Edible School Yard Project. edibleschoolyard.org 		



Grade 7 Health Education: Commitment to self			
	Learning to	Background Information: <u>Planning a Healthy Menu</u> (p. 16)	
	Learning to Feed Myself with food skills • Planning a Healthy Menu • Cooking Meals • Grocery Shopping	 Background Information: <u>Planning a Healthy Menu</u> (p. 16) Classroom Sample Activities DIY Meals and Snacks: Lesson 1. Teach Nutrition DFC. <u>dairyfarmersofcanada.ca</u> Cook more often (4-9). Teach Nutrition by Dairy Farmers of Canada's Registered Dietitians. <u>dairyfarmersofcanada.ca</u> Enjoy Your Food. Teach Nutrition by Dairy Farmers of Canada's Registered Dietitians. <u>dairyfarmersofcanada.ca</u> <i>Enjoy Your Food</i>. Teach Nutrition by Dairy Farmers of Canada's Registered Dietitians. <u>dairyfarmersofcanada.ca</u> What's for Dinner Tonight? Virtual Grocery Store Tour. The University of British Columbia. <u>food.ubc.ca</u> Grocery Shopping. FANLit. <u>fanlit.org</u> Food Skills Lessons. FANLit. <u>fanlit.org</u> Cook it; Preserve it; Grow it; Don't Waste it. Handonfood. <u>handsonfood.ca</u> Food Skills Expert. PHE Canada. <u>phecanada.ca</u> 	
		 What is Flavour? The Edible School Yard Project. edibleschoolyard.org/resource/what-flavor 	



Grade 7 Health Ed	ucation: Commitment	to self		
Goal 1: Develop th	e understanding, skill	s, and confidences necessary to take action to improve health.		
Outcomes	Nutrition Concepts	Resources: Background Information, Sample Activities, etc.		
USC 7.5 Evaluate personal food	Marketing to Children and Youth	Nutrition Background Information: Marketing to Children and Youth (p. 20)		
<u>choices and</u> needs by		Classroom Sample Activities		
applying accurate and current		• <i>Food, Media & Marketing.</i> Unit for Grades 5-12. Food Share. <u>foodshare.net</u>		
<u>nutritional</u> <u>knowledge (e.g.,</u> <u>content labels).</u>		 Junk Food Jungle, Looking at Food Advertising, Looks Good Enough to Eat, Packaging Tricks. Media Smarts. mediasmarts.ca 		
		• Viewing with a Critical Eye. Ophea. ophea.net		
		• Truth or Lie. Ophea. ophea.net		
		 How does Marketing affect me? PHE Canada. phecanada.ca/programs/phe-learning-centre/healthy-eating- education-activities 		
		• Food and Nutrition Information in the Media; Media Information: Fact or Fiction; What is Media? FANLit. <u>fanlit.org</u>		
	Reading Food	Nutrition Background Information: Label Reading (p. 22)		
	Labels	Classroom Sample Activities		
		• Understanding Food Labels. Government of Canada. <u>canada.ca</u>		
		• What's on the Package. PHE Canada. phecanada.ca		
	Evolution of the Food Guide	Nutrition Background Information: Evolution of the Food Guide (p.24)		
		Classroom Sample Activities		
		Canada's Food Guide Activity Bank (Extension Activities) PDF – researching the food guide & comparing to other parts of the world. Agriculture in the Classroom, Saskatchewan. (Need to make a free account). <u>resources.aitc.sk.ca</u> A Historical Perspective of Canada's Food Guide. PHE Canada.		



Grade 7 Health Education: Commitment to self

Goal 3: Apply decisions that will improve personal health and/or the health of others.

	1	
Outcomes	Nutrition Concepts	Resources: Background Information, Sample Activities, etc.
DM 7.8 Examine and demonstrate personal commitment in making health decisions related to food choices AND DM 7.9 Examine health opportunities and challenges to establish personal commitment goal statements related to food choices	Opportunities and Barriers to Healthy Eating	 Background Information: Opportunities and Barriers to Healthy Eating (p.28) Classroom Sample Activities Food and the media. Fanlit. fanlit.org Cost and Access Debate Plate: Chili and Cornbread. edibleschoolyard.org Beyond Images Grade 7. NEDIC. Access Curriculum – Beyond Images
AP 7.10 Design, implement, and evaluate three six day action plans that demonstrate personal commitment to responsible health action related to food choices	Healthy Eating for Children and Youth	 Background Information: <u>Healthy Eating for Children and Youth</u> (p. 11) Classroom Sample Activities Health and Nutrition Debate Plate: Spiced Red Lentil Stew and Indian-Spiced Cabbage Slaw. Edible School Yard Project. <u>edibleschoolyard.org</u>



Grade 7 Physical Education

Physical Education Goal: Active living			
Outcome	Nutrition Concept	Resources: Background Information, Sample Activities, etc.	
7.2 Body Composition: Examine	Weight Bias	 Background Information: Weight Bias (p. 29) Beyond Images Grade 7. NEDIC. Access Curriculum – Beyond Images 	
personal daily nutritional habits and fluid intake	Sports Nutrition	 Background Information: <u>Healthy Eating for Active Youth</u> (p. 31) Sports Nutrition for Youth: A Handbook for Coaches. Alberta Health Services. <u>albertahealthservices.ca</u> Nutrition for your Young Athlete. Caring for Kids. <u>caringforkids.cps.ca</u> 	
practices that support healthy participation	Water and Other Beverages	 Background Information: Water and Other Beverages (p. 34). Facts on Energy Drinks. Unlock Food. unlockfood.ca The Juicy Story on Drinks. Dietitians of Canada. unlockfood.ca Waterworks Toolkit. Bright Bites. brightbites.ca 	
in various types of movement activities and the attainment or maintenance of healthy body weight and body composition.	Body Composition & Measuring Children in Schools	 Background Information: Body Composition and Health Risks in Children and Youth (p.35) Classroom Sample Activities Confronting Comparisons to Build Body Confidence (Classroom Activities). Amazing me. amazingmeselfesteem.com 	



Background Information

Canada's Food Guide – 2019

Canada's Food Guide has provided Canadians with healthy eating recommendations since the 1940's. Over the years, the Food Guide provided guidance around the types and amounts of foods to eat for health. Rather than identifying the specific amounts of foods to consume each day, the healthy eating recommendations for the 2019 version of the Guide provide key messages in choosing healthy foods and eating habits.

Canada's Food Guide Healthy Eating Recommendations

Healthy Food Choices

Make it a habit to eat a variety of healthy foods each day.

- Eat plenty of vegetables and fruits, whole grain foods and protein foods. Choose protein foods that come from plants more often. Protein foods include legumes, nuts, seeds, tofu, fortified soy beverage, fish, shellfish, eggs, poultry, lean meat, lower fat milk, lower fat yogurt and cheeses lower in fat and sodium. Choose foods with healthy fats instead of saturated fat.
- Limit highly processed foods. If you choose these foods, eat them less often and in small amounts. Prepare meals and snacks using ingredients that have little to no added sodium, sugars or saturated fat. Choose healthier menu options when eating out
- Make water your drink of choice. Replace sugary drinks with water. Replacing sugary drinks with water will help reduce the amount of sugars you drink.
- **Use food labels.** Food labels provide information you can use to make informed choices about foods and drinks at the grocery store and at home.
- Be aware that food marketing can influence your choices. Food marketing is advertising that promotes the sale of certain food or food products. Many foods and drinks that are marketed can contribute too much sodium, sugars or saturated fat to our eating patterns.

Healthy Eating Habits

Healthy eating is more than the foods you eat. It is also about where, when, why and how you eat.

- Be mindful of your eating habits, taking time to eat and noticing when you are hungry and when you are full.
- Cook more often. Cooking more often can help you develop healthy eating habits. You can cook more often by planning what you eat and involving others in planning and preparing meals.
- Enjoy your food. Enjoying your food is part of healthy eating. Enjoy the taste of your food and the many food-related activities that go along with eating. This includes enjoying culture and food traditions.



Eat meals with others. Enjoying healthy foods with family, friends, or neighbours is a great way to enjoy quality time together, share food traditions, across generations and cultures, and explore new healthy foods that you might not normally try.

Several tips, resources and recipes to implement Canada's Food Guide recommendations into daily habits are available at <u>food-guide.canada.ca/en</u>

Cultures, food traditions and healthy eating

Part of the enjoyment of eating is choosing healthy foods that reflect your preferences. Your preferences and eating habits can be shaped by many things, including cultures and food traditions.

Cultures and food traditions can influence how you eat, what you eat, when you eat, where you get food, and how you prepare food.

Including cultures and food traditions as part of healthy eating can help you:

- choose foods that you enjoy
- grow your skills and knowledge
- learn about cultures and food traditions
- create a sense of community and foster connections
- keep your cultural roots and food traditions alive by sharing them across generations and with others

In many cultures, food and food traditions are central in celebrations and play a big part in connecting us to others.

Healthy food choices and eating habits can vary widely around the world, between and within cultures.

Healthy eating can be adaptable, reflect various cultures and food traditions.

For ideas on how to include cultures and food traditions in health eating visit: <u>food-</u> <u>guide.canada.ca/en/healthy-eating-recommendations/enjoy-your-food/cultures-food-traditions-and-</u> <u>healthy-eating/</u>

^{1.} Government of Canada. Canada's Dietary Guidelines for Health Professionals and Policy Makers. 2019 Jan [cited 2019 Jul 25]. Available from: food-guide.canada.ca/en/guidelines



Healthy Eating Habits for Children

Eating nutritious meals and snacks helps children meet their daily nutrient needs for healthy growth and development. To help sustain energy, children need to eat small amounts of food on a regular schedule.

Eating Breakfast

It is important to start every day by eating breakfast. Breakfast replenishes energy lost during a night's sleep. Skipping breakfast may result in missed nutrients, and fatigue.

A healthy breakfast includes vegetables or fruit, whole grain and protein foods. Examples of breakfasts include:

- Whole grain cereal, milk, banana
- Whole wheat toast, scrambled egg, orange
- Plain oatmeal, yogurt, berries
- Whole grain bagel, nut butter, apple
- Whole grain tortilla with beans and cheese

Healthy Snacks

Snacks that include vegetables and fruit, whole grains and protein foods help children meet their daily nutrient needs. Healthy snacks include food from Canada's Food Guide. Examples of healthy snacks include:

- fruit with yogurt dip
- sliced vegetables with hummus (chickpea dip)
- whole grain crackers with cheese
- half of a sandwich and milk
- fruit and yogurt smoothie

Sometimes there is confusion regarding snacks. Some foods advertised as "snack foods" are high in fat sugar and salt such as chips, candies, soft drinks, chocolate covered granola bars, cookies, fruit flavoured snacks, and cakes. These are not healthy snacks and should not be served or sold in schools.

^{1.} Government of Canada. Canada's Dietary Guidelines for Health Professionals and Policy Makers. 2019 Jan. [cited 2019 Jul 25]. Available from: food-guide.canada.ca/en/guidelines/



Evaluating Reliable Nutrition Information

The science of food and nutrition seems to be changing all the time, and as a result it is hard to keep upto-date with new findings. Also, nutrition information is available everywhere, particularly on the internet and social media, so it can be hard to know what to believe.

It is important to understand that a lot of nutrition information is untrue and misleading. Some nutrition information can be based on personal beliefs rather than scientific evidence. Inappropriate conclusions can also be drawn from research studies. This means that the information may not be accurate and may actually be harmful. When selecting resources or sharing nutrition information, consider the following:

- Where is the information coming from? The most credible nutrition expert is a Registered Dietitian (R.D.). Professional organizations (e.g. Dietitians of Canada), government or health agencies (e.g. Health Canada, Public Health Agency of Canada) or non-profit organizations (e.g. Diabetes Canada) are also sources of reliable nutrition information. Sites that end with .edu or .gov are generally reliable.
- 2. Is the information Canadian? Nutrition recommendations in Canada are different from those in the United States and other countries. *Canada's Food Guide* is uniquely designed to address nutrition issues in Canada. Using *Canada's Food Guide* in the classroom reinforces the importance of referring to Canadian recommendations. Avoid using food guides and resources from other countries.
- 3. Are they trying to sell something? Avoid using resources that are trying to sell products such as special foods or supplements instead of teaching how to make better food choices at home, at play, at work or while eating out.
- 4. Is it a scientific fact or a personal opinion? Reliable and accurate nutrition information should be based on research evidence. Make sure the resource has credible references at the end. If there are no references or you are uncertain from where the information comes, it may be based on personal opinion and not facts. Personal stories can be misleading and are not reliable sources of nutrition information. Some websites even have disclaimers or site specifically that they are based on personal opinions and not scientific evidence.
- 5. How old are the resources? Always check the date of the information or resources to make sure it is current.
- 6. Does the resource or information recommend avoiding certain foods or food groups from *Canada's Food Guide* (e.g. no bread diets)? Studies show that we need a variety of foods from all four food groups to meet our nutritional needs. No food has all the nutrients needed and avoiding certain food groups can increase risks of nutritional insufficiencies or deficiencies.

If you are uncertain about the credibility of nutrition information, web links or resources contact a registered dietitian in your area for support.

- 1. Nutrition Tools for Schools. Evaluating Nutrition information: what should you believe? 2007[cited 2016 Dec 28]. Available from: www.healthunit.org/school/resources/Evaluating%20Nutrition%20Information%20What%20Should%20You%20BelieveLGL.pdf
- Dietitians of Canada. 2014. Fact Sheet: Credible Information. Retrieved February 27, 2017 from, www.dietitians.ca/Downloads/Public/FACTSHEET-Credible-information-ENG.aspx



Planning a Menu

Planning meals and snacks for a few days at a time can help to save time and money. With a plan, you will buy fewer food items that you don't need and make fewer trips to the store. Although children may not have much control over their family's meal plan, it can be a helpful activity to learn how to make a meal plan for the future. Invite students to make a week's worth of dinner menus for themselves or a family of four based on their personal lifestyle choices (e.g. how active they are; level of cooking skills; are there any cultural, biological (e.g. allergies or diabetes) or other (vegetarian) food restrictions or preferences; etc.)

Below are suggested menu planning steps that you could review with your students.

Follow these steps to make a menu:

1. Prepare your workspace.

- Gather favourite recipes and search new meal ideas they would like to try. Talk about incorporating leftovers on a night or two but remind them that they will need to plan for extra servings to make sure there is enough for more meals.
- Think about foods you have available to you at home and in the community, incorporate these foods.
- Get a copy of the Canada's Food Guide (CFG) snapshot and look through recommendations online. .

2. Fill in the menu.

- Choose the main family meal first. Sitting down and eating together as a family is really important for youth. It provides an opportunity to share experiences from the day and also helps to ensure a variety of foods are available and enjoyed. Planning main family meals first will help to make sure these meals occurs. Keep food from Canada's Food Guide in mind when planning meals and snacks. Aim for each meal including about half your plate vegetables and/or fruit, a quarter filled with protein foods, choosing plant-based more often, and a quarter whole grains.. = When making a menu, it is important to include favourite meals *and* try out new recipes and foods. It's okay if students don't have 100% healthy foods in their plan.
 - Fill in breakfast and lunch. Often students are surrounded by food choices in their school and other places they have activities and live. Planning which meals will be eaten away from home, and keeping nutrition in mind, helps students make sure they choose a balanced meal and have extra food from home to supplement what is purchased. For example, if there is a canteen at school, students could plan to have lunch from the canteen knowing what is usually available, and then packing extra vegetables or fruit if this isn't available at school.

3. Review the menu and think about the following things:

- Spice it up with variety. Encourage students to use a variety of ingredients, flavours, colours and textures. This will make meals more interesting and appealing. Combine old favourite foods with a few new dishes.
- What is going on in the week? Suggest students think about their families' schedules. A busy week filled with activities could mean planning fast and easy meals rather than food that will take longer to prepare.

4. Estimate the amount of food needed.

• Estimate the amount of food to buy and make. Students need to think about the number of people who will be eating and how much they may eat.

5. Make the grocery list

- Looking over the menu, students should think about what food they may already have on hand in order to decide what they will need to buy.
- Flip through grocery store flyers to take advantage of specials and use coupons to save money. For a homework project, you could have them compare the list to their pantry at home, then go to the store with a parent to price all the items they'd have to buy to make their menu.
- Consider giving your students a budget to work with so that they need to consider the cost of the meals they have developed.

For more recipe and menu ideas check out Eat Right Ontario (<u>www.unlockfood.ca</u>), Dietitians of Canada (<u>www.dietitians.ca</u>) or download the Cookspiration mobile app from <u>www.cookspiration.com</u>.

Activity Idea:

Have students plan a healthy menu for a concession at a school dance or event.



Healthy Menu Template

Remember to try to: eat with others, eat mindfully, enjoy your food, and cook more often

	Monday	Tuesday	Wednesday
Breakfast			
 ✓ Vegetables and fruit ✓ Whole Grains ✓ Protein foods 			
Lunch			
 ✓ Vegetables and fruit ✓ Protein foods ✓ Whole Grains 			
Afternoon snack			
 ✓ Foods from Canada's Food Guide 			
Supper			
 ✓ Vegetables and fruit ✓ Whole Grains ✓ Protein foods 			
Evening Snack			
 ✓ Foods from Canada's Food Guide 			



Taking Action on Healthy Eating

As part of the Saskatchewan Health Education curricula, students are to make decisions to enhance their personal health. Try to gear the focus on positive healthy eating actions such as choosing to drink water or trying a new vegetable rather than restrictive actions like avoiding candy or soft drinks. Focusing on the positive aspect of eating to help maintain or develop a good association with healthy foods.

Have students brainstorm specific ideas to improve their eating habits. Below are a few examples:

- Try eating a meal with your family or friends at least 2 nights a week
- try a new whole grain food like brown rice or whole grain bread
- eat breakfast at least 3 times a week
- drink water at each meal

Often children's access to food is dependent on their parents or caregivers. Some students will struggle to make changes to their eating habits based on what type of foods are available to them. Having access to healthy food at school can assist students in taking action on healthy eating. Here are a few ideas to help keep the school and classroom inclusive to all students:

- Have free drinking water available in the school
- Consider keeping a fruit basket in the school office or library for students who do not have access to these foods
- Offer white milk at no or low cost at school
- Approach organizations and businesses for financial donations to offset the cost of emergency foods in the school.
- Highlight a vegetable or fruit in the classroom each month provide small taste tests and encourage children to try something new.

Marketing to Children and Youth

Children and youth are a vulnerable target audience for food marketing companies since children can influence parental spending decisions, have their own spending power, and are future adult consumers. It is important for young people to learn how they are targeted by these companies to help them become more aware of and resistant to the influence of marketing.

Food advertising and other forms of marketing have been shown to influence young people's taste preferences, purchasing behaviour, and eating habits. The majority of food marketing promotes products that are high in sugar, fat, and sodium (1). Food marketing has been linked to an increase in children being overweight, which can increase the risk for diabetes and other chronic diseases (2).

It is also important to note that elementary school age children do not have the ability to make rational and healthy decisions about the type of food to select. Adults need to provide them with healthy choices to support them in food selection. Often foods found in vending machines and canteens, or those used in classroom celebrations or as rewards are "easy to like foods" such as candy, chocolate, sweets and chips. These foods interfere with children's interest in trying other foods, and can spoil their appetites for the next meal. Limit access to these foods to support children's ability to eat well.

Types of Food Marketing

Mobile Devices (3)

Mobile devices, such as cell phones and tablets, have become popular for children of all ages. As children get older, their use of these devices increases. Many food marketing companies are reaching youth through text messages, emails, social media and mobile apps. For example, many sugary drink companies and fast food restaurants have developed creative and engaging mobile apps geared to youth. The apps include games, as well as ways to access promotions, and to pay for purchases using cell phones. Due to their presence on social media and creation of mobile apps, food companies are able to interact with young people wherever they are.

Food Marketing through Social Media (4)

Food companies have dramatically increased marketing to children and youth through usage of social media platforms such as social network pages (e.g. Facebook, Twitter) and video sharing websites (e.g. YouTube). This is not surprising since social networking sites are very popular with young people. Because youth are susceptible to peer influences and are willing to interact with food companies through social media, food marketers engage them through short term trending promotions. Youth are encouraged to repeatedly return to the site and share the marketing messages with their friends. Food companies' social network pages contain polls, contests, photos and videos to enhance youth engagement with their brands. Youth are encouraged to register with companies through email to receive "exclusive deals," which enable the food marketing companies to engage with youth outside of the social platforms. These strategies influence brand loyalty and ultimately lifelong purchases.

Food Marketing in Schools (5)

School based food marketing involves a presence of brand names, logos and trademarks around the school. Examples of food marketing in schools include:

- Posters and signs
- Websites and apps promoted for educational purposes but feature food advertisements
- Vending machines, food or beverage containers, food display racks and coolers
- Advertisements in school publications including yearbooks, websites, newsletters, electronic signs, score boards, sports equipment and jerseys, and on school computer monitors and screens
- Fundraisers that encourage students, families and communities to sell or purchase food products
- Free samples, taste tests or coupons

Call to Action (6)

Reversing the trend of marketing unhealthy food to children will require initiatives at all levels. It is imperative that youth are aware of how food manufacturers use marketing to influence their taste preferences, purchasing behaviour, and eating habits. School communities can help to limit the amount of marketing that reaches youth by considering the following initiatives:

- Use non-food rewards for positive behaviour in the classroom or during school events
- Offer healthy food options in the school rather than low nutrient foods and candy
- Refuse to allow companies to market within the school by displaying logos, brand names or characters on posters, signs, sports equipment or vending machines
- Decline "fast food" coupons for student prizes or incentives
- Advocate for businesses close to the school to stop marketing unhealthy food to children

For more information <u>www.uconnruddcenter.org</u> and <u>www.foodmarketing.org</u>

- Friedman, R. Food Marketing to Children and Adolescents What Parents Think. Rudd Center for Food Policy and Obesity at Yale University January 2013 [cited 2015 Oct 8]. Available from: www.uconnruddcenter.org/files/Pdfs/Parent_Survey_Policy_Recommendations.pdf
- World Health Organization. Protecting children from the harmful effects of food and drink marketing. September 2014 [cited 2015 Oct 8]. Available from: <u>www.who.int/features/2014/uk-food-drink-marketing/en/</u>
- Demback C, Friedman R, Harris J, Pomeranz J, Schwartz M. Marketing Unhealthy Food and Beverages to Youth via Mobile Devices. Rudd Center for Food Policy and Obesity at Yale University November 2012 [cited 2015 Oct 8]. Available from: www.uconnruddcenter.org/resources/upload/docs/what/advertising/Mobile_Marketing_to_Children.pdf
- 4. Richardson J, Harris J. Food Marketing and Social Media: Findings for Fast Food FACTS and Sugary Drinks FACTS. Rudd Center for Food Policy and Obesity at Yale University November 5, 2011 [cited 2015 Oct 8]. Available from: www.uconnruddcenter.org/files/Pdfs/FoodMarketingSocialMedia AmericanUniversity 11 11.pdf
- Rudd Center for Food Policy and Obesity at Yale University. Schools, families and communities: Food Landscape in Schools (cited 2015 Oct 8]. Available from: www.uconnruddcenter.org/food-landscape
- 6. Centre for Science in the Public Interest. Food Marketing to Children [cited 2015 Oct 15]. Available from: www.foodmarketing.org/resources/food-marketing-101/food-marketing-to-children/



Label Reading

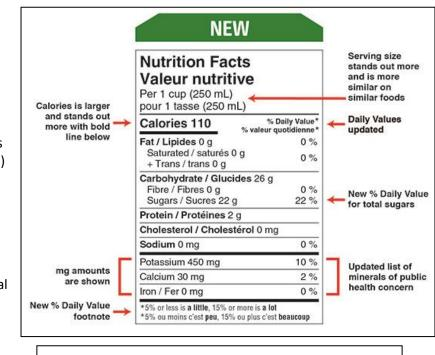
Food labels found on packaged foods include the Nutrition Facts table and ingredient list.

Nutrition Facts table

The Nutrition Facts table makes it easier to answer questions about the foods we buy. It includes information on the amount of calories and 13 core nutrients based on the listed serving size. It also includes the Percent Daily Value (%DV) to help compare the nutrient content of different food products.

The Nutrition Facts table can help people to:

- Learn about a food's nutritional value (calories and nutrients).
- See if a food contains a little (5% DV or less) or a lot (15% DV or more) of a nutrient.
- <u>Compare two</u> <u>products</u> to make better food choices.
- Better manage special diets (for example, a low-sodium diet).
- Eat more or less of a nutrient.



The Nutrition Facts Tables have recently been updated, the picture above shows some of these changes.

Serving Size

All of the nutrition information in the <u>Nutrition Facts table</u> is based on a specific amount of food called a "serving size." The serving size is listed at the top of the Nutrition Facts table. The serving size is not necessarily a suggested portion of food to eat. It is a reference amount for the calories and nutrients on the Nutrition Facts table. It is important to compare the serving size at the top of the Nutrition Facts table to the amount usually eaten. For example, if the amount usually eaten is twice the amount of the suggested serving size, it is necessary to double the values for calories and the nutrients to estimate the nutrients consumed.



Percent Daily Value (% DV)

The % Daily Values (%DV) section of the Nutrition Facts table provides a quick overview of nutrients in the food. It can be used to compare the nutrient content between two or more foods.

If a food provides close to 5%DV of a specific nutrient it is considered to contain "a little" of the nutrient. If a food provides about 15% or more of a nutrient it is considered to contain "a lot" of the nutrient.

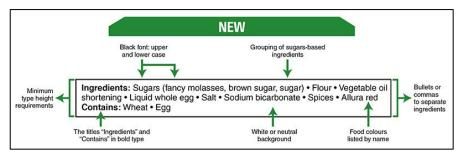


When comparing foods, choose the one with more calcium, iron, vitamins and fibre. Choose the food with less fat, saturated fat and sodium.

Ingredient list:

The ingredient list shows all the ingredients in a packaged food.

Ingredients are listed in order of weight, beginning with the ingredient that weighs the most and ending with the ingredient that weighs the least. This means that a food



contains *more* of the ingredients found at the beginning of the list, and *less* of the ingredients at the end of the list.

Reading the ingredient list can help people to check if a food product has a certain ingredient and to avoid specific food ingredients in the case of a food allergy or intolerance.

- 1. Health Canada. (2014). Food Labels. Retrieved July15, 2014 from healthycanadians.gc.ca/eating-nutrition/label-etiquetage/index-eng.php
- 2. Health Canada. Nutrition Labelling. (2014). Retrieved July 15, 2014 from www.canada.ca/en/health-canada/services/food-nutrition/food-labelling/nutrition-labelling.html
- 3. Health Canada. (2014). The % Daily Value. Retrieved April 18, 2013 from www.canada.ca/en/health-canada/services/understanding-foodlabels/percent-daily-value.html



Evolution of the Food Guide

In the Beginning (1, 2)

Ever since the 1940's a food guide has existed in Canada to direct Canadians toward healthy food choices and promote their nutritional health.

- In 1942, Canada's first food guide called 'Canada's Official Food Rules' was introduced. At that time, it focused on rationing and preventing nutrition deficiencies during World War II. Over time, it became a tool to teach Canadians about balancing their overall food choices to attain their required nutrients. The guide started out giving many direct rules but later on, recommendations became guidelines to follow.
- Along with name changes, the number of food groups evolved from 5 to 4 in the 1977 version because vegetables and fruit offer similar nutrients so they were combined to form one group, and then in 2019 they moved away from the 4 food groups and now categorize them in groupings on a plate as vegetables and fruit, protein foods and whole grains.
- The 1982 version was the start of educating the public about making food choices to decrease risk of chronic disease rather than merely prevent nutrient deficiencies. It included the concept of moderation.
- The 1992 version included stakeholder input, using feedback from experts, consumers, literature reviews, food consumption surveys, consumer research, and scientific reviews. Consultation was an integral part of the process. The guide changed from a circle to a rainbow in the 2007 version to show the higher recommended number of servings from the grain products and vegetable and fruit food groups than meat and alternatives and milk and alternatives.
- Experts' input to the guide's messages became increasingly important. In 2007, the input process into developing the Food Guide is very structured and involves many practitioners with various backgrounds, such as experts in nutrition, anaphylaxis, agriculture, food and consumer associations, environmental health, food science, and food industry representatives. In 2019.....[need to add updated info here]
- In 2016, as part of their Healthy Eating Strategy, Health Canada started to revise their nutrition
 recommendations and food guide, and the updated online suite of resources was officially released
 in January of 2019 (for more see: <u>www.canada.ca/en/health-canada/services/canada-foodguides/revision-process.html</u>).
- In 2019 Health Canada dropped the four food groups and serving sizes and recommended that Canadians eat plenty of vegetables and fruit, whole grain foods and protein foods. The Canada's Food Guide Snapshot demonstrated the portions of foods to eat.
- The newly updated 2019 Food Guide provides Canadians information and advice on making healthy food choices, as well as brings attention to the many factors that influence what and how we eat

and drink. It is no longer a one-size-fits-all print document, but is now a mobile-responsive web application with new resources that provide Canadians, policy-makers and health professionals with information and up-to-date advice on eating well. This time around the food guide was free of industry influence.

• The food guide is important to help impact policy, the food environment, food culture and what is taught to children and schools and others in the community.

The Controversy (2, 3)

- The 2007 version was controversial as the food industry was an integral part of the Food Guide Advisory Committee. Dairy, vegetable oil and consumer product manufacturers (including Pepsi-Co, Frito-Lay and Coca-Cola) were represented in the consultation process. Some feel their involvement may have swayed some of the recommendations on the guide.
- Controversy with the 2019 version of the Food Guide came from food producers and marketing boards indicating that their products were underrepresented (e.g. milk and meat not being as visible or heavily promoted).

- Health Canada. Canada's Food Guides from 1942 to 1992. 2007 Jul 5 [cited 2016 Jul 21]. Available from: <u>www.canada.ca/en/health-canada/services/food-nutrition/canada-food-guide/background-food-guide/canada-food-guides-1942-1992.html</u>.
- Health Canada. Eating Well with Canada's Food Guide (2007): Development of the Food Intake Pattern. 2007 May 18 [cited 2016 Aug 5]. Available from: <u>www.canada.ca/en/health-canada/services/food-nutrition/reports-publications/eating-well-canada-food-guide-2007-development-food-intake-pattern.html</u>.
- Freedhoff, Y. Canada's Food Guide is broken and no one wants to fix i. Globe and Mail. 2015 Apr 26 [cited 2016 Aug 5]. Available from: <u>www.theglobeandmail.com/life/health-and-fitness/health-advisor/canadas-food-guide-is-broken-and-no-one-wants-to-fix-it/article2411164</u>
- Health Canada. Evidence Review for Dietary Guidance: Summary of Results and Implications for Canada's Food Guide.
 2016 Jun 15 [cited 2017 Apr 26]. Available from: <u>www.canada.ca/en/health-canada/services/publications/food-nutrition/evidence-review-dietary-guidance-summary-results-implications-canada-food-guide.html</u>
- 5. Health Canada. Revision process for Canada's Food Guide. 2017 Jul 26. <u>www.canada.ca/en/health-</u> <u>canada/services/canada-food-guides/revision-process.html</u>



Canada's Food Guides Over the Years ...

<u>1942</u>

CANADA'S OFFICIAL FOOD RULES There are the Health-Preneriter Foods Be sure you cat them every day in at least these ansoant. (Use more if you can)

(Use more if you can) MELK-Adulto-1 pint. Oxidrem-more than 1 pint. And some CHEESE, as available.

FRUITS-One serving of tooutoes daily, or of a citrus fruit, or of tomats or citrus fruit julees, and one serving of other fruits, freds, cannol or drind.

VEGETABLES (In addition to potatoes of which you need one serving daily)–Two servings daily of vegetalies, preferably leafy green, or yellow, and frequently raw.

CEREALS AND RREAD-One serving of a whole-grain certal and 4 to 6 slices of Canada Approved Bread, brown or white.

MEAT, FISH, etc.-One serving a day of ment, fish, or ment substitutes. Liver, heart or kidney once a work.

EGGS-At least 3 or 4 eggs weekly.

Est these foods first, then add these and other foods you wish.

Some source of Vitanin D such as fish liver oils, is essential for children, and may be advisable for adults.

1961



I. CANADA'S FOOD RULES

THESE ARE THE FOODS FOR REALTR. RAT THEN EVERY DAY. DRINK PLENTY OF WATER

> Milk—Adults, § to 1 pint. Child 1 pints to 1 quart.

> > tables At least or ators; at least teo or vegetables, pref or or yellow, and for

Prait-One serving of a homators or their jui serving of other fruit.

Ment and Fish-One re fish, poultry or ment

ful floor oil, as a son boald by gloom to childr woman, and may be

1977

Approved by the Ca

介

J.

1949



1982








<u>2019</u>







Saskatchewan Health Authority

- 1. Health Canada. Canada's Food Guides from 1942 to 1992. 2007 Jul 5 [cited 2016 Jul 21]. Available from: www.canada.ca/en/health-canada/services/food-nutrition/canada-food-guide/background-food-guide/canada-food-guides-1942-1992.html .
- Health Canada. Eating Well with Canada's Food Guide (2007): Development of the Food Intake Pattern. 2007 May 18 [cited 2016 Aug 5]. Available from: <u>www.canada.ca/en/health-canada/services/food-nutrition/reports-publications/eating-well-canada-food-guide-2007-development-food-intake-pattern.html</u>.
- Freedhoff, Y. Canada's Food Guide is broken and no one wants to fix i. Globe and Mail. 2015 Apr 26 [cited 2016 Aug 5]. Available from: <u>www.theglobeandmail.com/life/health-and-fitness/health-advisor/canadas-food-guide-is-broken-and-no-one-wants-to-fix-</u> it/article2411164
- 4. Health Canada. Evidence Review for Dietary Guidance: Summary of Results and Implications for Canada's Food Guide. 2016 Jun 15 [cited 2017 Apr 26]. Available from: www.canada.ca/en/health-canada/services/publications/food-nutrition/evidence-review-dietary-guidance-summary-results-implications-canada-food-guide.html
- 5. Health Canada. Revision process for Canada's Food Guide. 2017 Jul 26. <u>www.canada.ca/en/health-canada/services/canada-food-guides/revision-process.html</u>



Opportunities and Barriers to Healthy Eating

*Food = food and drinks

At a first glance, what determines youths' eating behaviour appears to be purely a matter of personal choice, but research shows there are so many other factors that come into play (1). These factors can include: what is available to them at school and in their community, income and the cost of food, what foods and diets have been most heavily marketed to them, cultural food norms, pressures to be a certain body size, busy schedules and convenience, and so much more (1).

When healthy food options are more available, affordable, accessible, and culturally appropriate, youth will be more likely to choose them. When youth have few healthy food options, are the targets for unhealthy food marketing, and are regularly offered unhealthy options, they often end up choosing those which are high in sugar, salt, and unhealthy fat.

Personal Factors

- **Hunger and Fullness** We are born with the ability to feel hunger and fullness; however, many things can interfere with this as we age, such as: irregular meal patterns, adults' expectation for youth to eat a certain amount of food, and rewarding youth with food (e.g. candy for getting a question right, etc.).
- **Food Preferences** We are born with innate preferences for sweet and aversions for bitter taste (2). There are also social and cultural norms that help to shape our food preferences, including what we learn from family, friends, and our culture. The foods that taste the best to, are most readily available, comfort us, and are most heavily marketed, often become what we like best.
- **Emotions** Over eating, under eating or eating different foods can happen in response to different emotions. The association between emotion and food is normal, but it can be problematic if it becomes the usual way to deal with emotions.
- **Nutritional Knowledge** and **Perceptions of Healthy Eating** Perceptions about healthy eating are shaped by our social surroundings and can change over time. Youth are often able to show a general understanding of the connections between food choice and health, however, in these age groups, knowledge often does not influence food choice as much as other factors (8,9).
- Self-esteem and Body Image Media images of unrealistic body sizes and shapes, along with comments from family, friends, and role models about weight and dieting can influence youths' body image and self-esteem. This in turn can increase the risk of unhealthy dieting behaviours. Talking about healthy eating and physical activity for health benefits <u>without</u> focusing on weight, size and shape can promote a positive body image in children and youth. See <u>Weight Bias</u> on page 31 for more.



Factors at Home

Influences on eating habits at home can include whether families have:

- **enough income** to be able to afford to buy enough acceptable, culturally appropriate and nutritious foods. The most important barrier to healthy eating is inadequate income (3).
- *access* to healthy foods in the community or transportation to get it somewhere else. Neighbourhoods where there is limited access to affordable nutritious food but easy access to unhealthy food make it difficult for families to purchase healthy food.
- **food skills** such as grocery shopping, being able to plan and prepare healthy and tasty meals, gardening and preserving.
- **enough time** to grocery shop, plan, and prepare a meal with busy work schedules, extracurricular activities and responsibilities.
- *proper kitchen equipment,* such as a stove and refrigerator, to prepare and store healthy foods.
- *regular family meals.* Youth who participate in family meals on a regular basis tend to eat better than those who do not.
- *cultural eating practices.* Culture can influence what foods are selected, how they are prepared and served, and how and when foods are eaten. Traditional food practices are often associated with healthier eating, more affordability and a passing on of cultural knowledge.
- *multiple stressors* such as difficulty paying rent, finding a place to live, finding employment, or caring for ill family members often take priority over healthy eating.
- **specific beliefs** such as vegetarianism, religious beliefs, or beliefs around what healthy eating is can all impact the types of foods that are consumed in the household.

Factors outside the Home

Schools, community and surrounding area - When healthy foods are more accessible, more affordable and better advertised in and around the school, this makes it more likely youth will eat them (4). When students have greater access to unhealthy foods, such as fast-food restaurants and convenience stores nearby or highly processed foods served and sold right in the school, this makes it harder for them to make healthy choices.

It is also important for adults not to criticize or judge youth based on the types or amounts of food they consume, as this can actually lead to poorer eating habits, not better (2, 5, 6).

Involvement in different types of physical activities - Participation in sports and other physical activities can influence youths' eating habits. As they learn about the role of healthy eating and exercise, youth



may choose healthier food options (if they are available). In addition, sports such as wrestling, football, gymnastics and dance, in which body size plays a role, also impact youths' eating habits.

Recreation facilities provide a space for physical activity, but unhealthy food choices are often readily available (7). Also, many unhealthy foods such as energy drinks, soft drinks and fast food are marketed by professional athletes or promoted by some coaches, and can influence youth eating habits.

Public Policy – policies at the local, regional and national level can have a significant impact on our collective food choices and this can act as determinants of healthy eating. Effective policies can help ensure our environments can produce enough food to eat, can guide Canadians towards healthier food choices without thinking much about it, and can help ensure people can afford the foods they need (1, 7).

- 1. Raine, K. D. Determinants of Healthy Eating in Canada: an overview and synthesis. 2005. Canadian Journal of Public Health. Vol 96, suppl 3: 8-14. Retrieved from journal.cpha.ca/index.php/cjph/article/view/1499.
- 2. Birch LL, Fisher JO. Appetite and eating behavior in children. Pediatr Clin North Am. 1995 Aug;42(4):931-953. Abstract available from: www.ncbi.nlm.nih.gov/pubmed/7610021
- 3. Power EM. The determinants of healthy eating among low-income Canadians. Can J Public Health 2005; 96 (sup 3): s37-s42.
- 4. Health Canada. Improving Cooking and Food Preparation Skills: A Synthesis of the Evidence to Inform Program and Policy Development. 2010. Available from: from www.canada.ca/en/health-canada/services/food-nutrition/healthy-eating/children/improving-cooking-foodpreparation-skills-synthesis-evidence-inform-program-policy-development-government-canada-2010.html
- 5. Taylor JP, Evers S, McKenna M. Determinants of healthy eating in children and youth. Can J Public Health. 2005 Jul-Aug; 96 Suppl 3:S20-6, S22-9.
- Olstad, DL., Raine K. McCargar LJ. Adopting and implementing nutrition guidelines in recreational facilities: public and private sector roles. A multiple case study. BMC Public Health. 2012 May 25;12:376. Available from: <u>bmcpublichealth.biomedcentral.com/articles/10.1186/1471-2458-12-376</u>
- 7. Dietitians of Canada. What is the evidence that the implementation of school nutrition policies/guidelines improves the nutritional intake of elementary school and high school aged-children? In: Practice-based Evidence in Nutrition [PEN]. 2012. [cited Nov 19, 2013]. Available from www.pennutrition.com. Access only by subscription.
- Lytle L, Eldridge A, Kotz K, Piper J, Williams S, Kalina B. Children's Interpretation of Nutrition Messages. 1997 May. Jour Nutr Ed 29(3):128-136. Abstract available from: www.ineb.org/article/S0022-3182(97)70177-8/abstract
- 9. Satter EM. Secrets of Feeding a Healthy Family. Madison, WI: Kelcy Press; 2005. Appendix H available from: ellynsatterinstitute.org/cmsassets/documents/199657-862048.appendix-h-nutr-ed.pdf
- 10. Taylor JP, Evers S, McKenna M. Determinants of healthy eating in children and youth. Can J Public Health.2005 Jul-Aug; 96 Suppl 3:S20-6, S22-9.Available from: journal.cpha.ca/index.php/cjph/article/viewFile/1501/1690



Weight Bias

Weight bias refers to negative attitudes towards people due to their weight. These negative attitudes result in stereotypes, prejudice and unfair treatment towards these people. Weight bias can be expressed in multiple forms, such as name-calling, teasing, physical aggression, cyber bullying, rumors, and social exclusion (1, 2, 4, 5, 7, 8). Not only can this be embarrassing for a child or youth, it can also have serious consequences on their physical, social and psychological health (4, 5, 8). Weight bias towards children and youth most often occurs at school and at home (5, 8).

Why does weight bias happen?

Weight bias occurs because we live in a culture where there is a perception that being thin is desirable (but not *too* thin, because these people may be stigmatized as well) (1). Our culture also tends to believe that people are responsible for their life situation and "get what they deserve". Despite research suggesting that body weight is determined by a complex interaction of genetic, biological and environmental factors, most people believe that weight gain or loss is under personal control (2,3).

We are exposed to misleading messages about weight from various means such as television, movies, books, magazines, social media and websites. A consequence of these messages is that it is thought to be socially acceptable to judge people's characters, personalities and behaviours based on weight. When family members, friends, and education professionals reinforce these false messages, individuals are stigmatized (1).

How does weight bias affect students?

Students who experience teasing or discrimination because of their weight can have low self-esteem, poor body image, and are more likely to experience symptoms of depression and anxiety (1, 5, 8). These students are also more socially isolated, less likely to be chosen as friends, and more likely to engage in suicidal thoughts and behaviours (5, 8). Children and youth who experience weight biases are more likely to try unhealthy weight control measures, binge eat, and avoid physical activities (4, 5, 8). Research shows that children and youth who have been victimized because of their weight report missing more days of school, and experiencing lower expectations by their teachers, which can result in poorer academic performance (4, 6, 7, 8).

Taking Action

All people deserve safety, respect, and acceptance in their community and classroom. Just as we should not tolerate racial or gender bias toward others, we should not tolerate weight bias (1). If you witness weight bias occurring in your school, intervene right away. Include weight-based teasing in your school's anti-bullying policy. To learn how to address weight bias within your classroom and school, refer to the resources found at <u>uconnruddcenter.org/weight-bias-stigma-schools-and-educators</u>



- 1. Rudd Center for Food Policy and Obesity. Teachers: Weight Bias in Youth. [cited 2015 Dec 21]. Available from: www.uconnruddcenter.org/files/Pdfs/Educators-WeightBiasintheClassroom.pdf
- 2. Canadian Obesity Network. It's time to end the last form of socially acceptable prejudice. [cited 2015 Dec 7]. Available from: www.obesitynetwork.ca/weight-bias
- 3. Rudd Center for Food Policy and Obesity. Weight Bias and Stigma Theories of Weight Bias. [cited 2015 Dec 7]. Available from: www.uconnruddcenter.org/weight-bias-stigma-theories-of-weight-bias
- 4. Canadian Obesity Network. What is the impact of obesity stigma? [cited 2015 Dec 7]. Available from: <u>www.obesitynetwork.ca/impact-of-obesity-stigma</u>
- 5. Rudd Center for Food Policy and Obesity. Weight Bias and Stigma Weight Stigmatization in Youth. [cited 2015 Dec 7]. Available from: www.uconnruddcenter.org/weight-bias-stigma-weight-stigmatization-in-youth
- 6. Rudd Center for Food Policy and Obesity. Weight Bias and Stigma Education. [cited 2015 Dec 7]. Available from: www.uconnruddcenter.org/weight-bias-stigma-education
- 7. Rudd Center for Food Policy and Obesity. Weight Bias: A Social Justice Issue. 2012. [cited 2015 Dec 7]. Available from: www.uconnruddcenter.org/files/Pdfs/Rudd_Policy_Brief_Weight_Bias.pdf
- 8. Puhl, R. Latner, J. Stigma, Obesity, and the Health of the Nation's Children. Psychol Bull. 2007;133(4):557-80.



Healthy Eating for Active Youth

Proper nutrition is important for all people, but is crucial for the health of youth who are still growing, developing, and using a lot of energy in their activities. It is important for youth to learn which foods provide energy for the physical activities they do (1).

Nutrients and fluids to fuel our bodies

It is important to eat healthy foods on a regular basis. Eating specific foods when doing physical activity can help with growth and performance.

Carbohydrates, proteins, fats, vitamins, minerals and water all provide important nutrition to help fuel our bodies for physical activities and normal body functioning. Since active youth are also still growing, it is crucial to provide high quality food choices. This means choosing wholesome rather than processed foods to provide sufficient vitamins, minerals and macronutrients.

- **Carbohydrates:** Carbohydrates are the most important fuel source for active individuals. These nutrients break down to glucose, which is used as energy by the body. Glucose is stored in the muscles as glycogen. Muscle glycogen is the most readily available energy source for working muscle and can be released more quickly than other energy sources. Carbohydrates are also the main fuel source for the brain. Good sources of carbohydrates include whole grain bread, pasta, cereal, and crackers.
- Proteins: Proteins have a variety of roles in the body, including building, repairing and maintaining muscle. Protein breaks down into amino acids, which are the building blocks for other proteins. Many amino acids can be made by the body, while some are considered essential, meaning we can only get them from food. Active youth need a little more protein than sedentary youth (about 1½–2 times that of sedentary individuals), but they can easily get that protein from food alone. Good sources of protein include eggs, nuts and nut butters, legumes (such as chickpeas, beans and lentils), fish, beef, chicken, and pork.
- Fats, Vitamins, and Minerals:
 - **Fats** provide energy for sustained physical activity as well as protection around vital organs.
 - Vitamins and minerals support all of the processes our bodies do to break down food for energy and building block materials (2).
 - Iron is important for carrying oxygen through the blood to all cells in the body. Iron requirements are higher during periods of rapid growth such as adolescence as well as during regular intense exercise, making it an important mineral for active youth (3).
- Fluids and water: Fluids help to regulate body temperature and replace sweat losses during physical activity. It is important for youth to stay hydrated for better mental and physical performance in the activities they do.



- Water helps carry nutrients around in the body, get rid of wastes, regulate body temperature, and stay hydrated. Plain, cool water is usually all youth need for activities lasting one hour or less. Youth should consume plenty of plain, cool water before, during and after physical activities. Additional fluid is needed in warmer conditions.
- Sports Drinks: The key ingredients in most sports drinks are water, sugar, and electrolytes (sodium and potassium). Most youth who participate in physical activity and sport do not need the extra sugar and electrolytes provided by these beverages. Although these beverages are marketed and sold to the general public as part of a healthy lifestyle, they are only useful in very specific circumstances such as if the activity is vigorous for longer than one hour, is intense, or if the activity is a prolonged competitive game that requires repeated intermittent activity (2, 4). In most cases, water is the best choice.
- Energy drinks: Energy drinks are NOT the same as sports drinks. Energy drinks can actually decrease sports performance because they contain large amounts of sugar, caffeine and carbonation, which can cause an upset stomach during activity and dehydration. These drinks are not recommended for children, pregnant women and those sensitive to caffeine (5).

Supplements

- Creatine: Creatine supplements should not be used by anyone under age 18 (2).
- **Protein Supplements:** Protein supplements should not be used by youth; they can displace high quality food choices and may be high in sugar, salt, or low in other nutrients or fibre. There is also not enough research on their use with youth to know their safety or helpfulness.

What to Eat and Drink Before, During and after Physical Activity

- Before Activity: It is important to eat enough food before activity to fuel muscles and the brain for good mental and physical performance. High carbohydrate foods digest quickly and should be the main source of fuel within 2-3 hours before activity, with a medium amount of protein. High fat and/or fibre foods should be limited right before activity as they take longer to digest and can cause gas or upset stomachs during activity (1). Examples of high quality pre-activity choices include oatmeal, low fat yogurt and fruit, pasta with tomato sauce, or an egg and toast.
- **During Activity:** Plain cool water is usually all that is needed for activities lasting one hour or less. For vigorous activity lasting longer than one hour, or activity in hot temperatures, 100% juice or a store-bought or homemade sport drink may be beneficial.
- After Activity: Youth should drink plenty of water after activity. Recovery foods are those that are eaten right after activity. A mixture of carbohydrate and protein within 30 minutes of the activity has been shown to be the best kind of recovery food to replenish energy stores and

repair lean tissue (muscle) (1). Examples of high quality recover foods include fruit and yogurt smoothies, cottage cheese and crackers, homemade whole grain muffins or milk.

NOTE: Youth <u>do NOT need to count calories or follow strict meal plans</u> to meet their physical activity needs. It is more important that they understand the general types of foods that can be included in their meals and snacks before during and after physical activity to help them feel good and perform their best. Focusing too strictly on portion sizes and macronutrient distribution can have a negative impact on youth's relationship with food and can even lead to disordered eating.

Making the healthy choice the easy choice

Since carbohydrates are the main fuel for activity, it is important for young athletes to eat a high carbohydrate diet along with enough protein to build and repair body tissues as well as support their growth (6). Young athletes need frequent healthy meals and snacks to ensure energy requirements can be sustained (6).

To help support active youth to make healthy food and beverage choices before, during and after activity, it is important to have healthy options available in recreation facilities, at tournaments, and at sporting events. Watch this short video to find out more: www.youtube.com/watch?v=3ENmGpUKH0M.

- 1. Canadian Paediatric Society. Sport Nutrition for Young Athletes. 2013. [cited 2017 Apr 26]. Available from: www.cps.ca/documents/position/sport-nutrition-for-young-athletes
- 2. Whitney et al. Understanding Nutrition 2nd Canadian Edition. United States: Lenore Taylor-Atkins; 2016.
- 3. Institute of Medicine. Dietary Reference Intakes: The Essential Guide to Nutrient Requirements. Washington, D.C.: the National Academies Press; 2006.
- 4. Dietitians of Canada. Sports Hydration Get the Facts [cited 2016 Jun 14]. Available from: <u>www.dietitians.ca/Your-Health/Nutrition-A-</u> Z/Sports-Nutrition-(Adult)/Sports-Hydration.aspx
- 5. Health Canada. Caffeinated energy drinks [cited 2017 Apr 26]. Available from: www.canada.ca/en/health-canada/services/foodnutrition/foods-marketed-natural-health-products/caffeinated-energy-drinks.html
- 6. Fueling the Young Athlete. <u>www.coach.ca/fueling-the-young-athlete-p154684</u>



Water and Other Beverages

Importance of water to health

Water is the largest part of the human body and is vital for life (1). Water is a structural component to all cells and is essential to all bodily fluids. Water transports nutrients and removes wastes from the body.

Our bodies naturally lose water throughout the day through breathing, urine, bowel movements and sweat. Water losses increase in hot environments, during physical activity and during illness. Fluids need to be replaced for the body to function well and prevent dehydration. Some symptoms of dehydration include thirst, fatigue, weakness, headache, irritability, and dizziness.

Canadas Food Guide recommends water as the beverage of choice to support health and hydration without adding calories or sugar found in other beverages.

Other beverages

Sugary drinks, including 100% juice, are associated with dental cavities in children. Sugar sweetened beverages and foods have been associated with weight gain and type 2 diabetes. To help reduce the intake of sugar, it is important to limit or avoid sugary drinks (1). Sugary drinks include 100% unsweetened fruit juice, chocolate or flavoured milk, sports and energy drinks and sweetened flavoured or vitamin waters.

Energy Drinks

Energy drinks claim to give extra energy, improve concentration and enhance performance. These claims are not proven and in fact, there is more proof that they can be harmful. Caffeine is one of the main ingredients of energy drinks. One beverage will likely have more caffeine than what a child will or teen should have in a day. Caffeine can cause trouble sleeping, increased heart rate, restlessness, irritability, nervousness and headache.

Energy drinks also contain sugar, herbs, B vitamins, amino acids, and flavourings. There is no proof that these added ingredients will provide any benefits.

Energy drinks are NOT the same as sports drinks. Energy drinks can actually decrease sports performance because they contain large amounts of sugar and carbonation, which can cause an upset stomach during activity and dehydration.

Energy Drinks are not recommended for children or teens. The amount of caffeine they contain is often higher than the limit for children and youth.

References:

Government of Canada. Canada's Dietary Guidelines for Health Professionals and Policy Makers. 2019. [cited 2019 Jul 25]. Available from: <u>food-guide.canada.ca/en/guidelines/</u>



Body Composition and Health Risks in Children and Youth

Weighing and measuring students in schools

Measuring children and youth within the school setting can be more harmful than beneficial. Children and youth are often teased about their size and shape. Measuring weight or body composition at school can increase the amount of teasing children may already be receiving. Regardless of their size or shape, children and youth may be pressured to try harmful diets. Body composition can influence health but research has shown that shaming people for their size does not improve their health (1).

All students need to be physically active, eat well, and have positive mental health regardless of their size and shape. It is important to be supportive of all children and youth by keeping the focus **on** health and wellness and **off** size and shape.

There are a number of measures that can be used to estimate body composition in relation to health risks.

BMI for Age

BMI (Body Mass Index) for Age is the recommended way for health care providers to assess growth and estimate body composition in children. Research has linked childhood BMI to health quality in adulthood (2). The calculation below is used to determine BMI.

BMI= <u>weight in kilograms</u> height in metres²

BMI for children and youth **MUST** be interpreted differently than BMI for adults. Because children and youth are growing and developing, their body composition changes frequently. As a result, **BMI for children and youth MUST be interpreted by using the appropriate** *BMI for Age* **charts and NOT adult BMI charts.** When health care providers assess growth, several measurements over a period of time are used instead of one measurement at one point in time.

Skin fold thickness measurements

Skin fold thickness measurements are not recommended for use in schools and fitness facilities. There is a **high potential for error** due to the difficulty in obtaining accurate measurements. Most importantly, skin fold calipers measure subcutaneous fat (fat that is found under the skin). Subcutaneous fat, although still part of overall weight, is not the most concerning fat for health. Visceral fat (fat stored in the abdomen), found close to internal organs, is the type of fat that is associated with health risks and often cannot be measured using skin fold measurements (3).

Regardless of the technique used, body composition should only be measured and used by a trained healthcare provider as part of a total health assessment to accurately evaluate disease risk.



- 1. Puhl, R. Heuer, C. Obesity Stigma: Important Considerations for Public Health. Am J Public Health. 2010 June; 100(6): 1019–1028. Available from: www.ncbi.nlm.nih.gov/pmc/articles/PMC2866597/
- 2. Dietitians of Canada. PEN Current Issues: Growth Monitoring of Infants and Children Using the 2006 World Health Organization Child Growth Standards and 2007 WHO Growth References. 2013 [cited November 3, 2015]. Available from: www.dietitians.ca/Dietitians-views/Prenatal-and-Infant/WHO-Growth-Charts/WHO-Growth-Charts---Resources-for-Health-Professio.aspx
- 3. Harvard Medical School. Abdominal fat and what to do about it. 2015 [cited November 3, 2015] Available from: www.health.harvard.edu/staying-healthy/abdominal-fat-and-what-to-do-about-it

